

P3L200A

PFC Device Corporation

3A 200V MOS Schottky Rectifier

Major ratings and characteristics

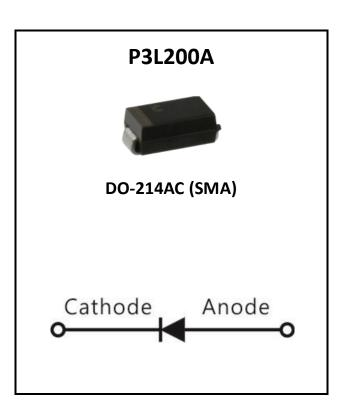
Characteristics	Values	Units	
I _{F(AV)} Rectangular	3	А	
Waveform	2		
V _{RRM}	200	V	
V _F @ 3A <i>,</i> Tj=125 [°] C	0.71	V, typ.	
T _J Operating Junction	65 to 1150	°C	
Temperature	-65 to +150		

Features

- Low Forward Voltage Drop
- Reliable High Temperature Operation
- Softest, fast switching capability
- 150°C Operating Junction Temperature
- Lead Free Finish, RoHS Compliant
- Green Molding Compound (No Br, Sb)

Typical Applications

Device optimized for low forward voltage drop to maximize efficiency in Power Supply applications



1. Characteristics

Parameter	Symbol	Values	Units	
DC Blocking Voltage	V _{RM}			
Working Peak Reverse Voltage	V _{RWM}	200	Volts	
Peak Repetitive Reverse Voltage	V _{RRM}	/ _{RRM}		
Average Rectified Forward Current				
Per device	I _o	3	Amps	
(Rated VR-20Khz Square Wave) - 50% duty cycle				
Peak Forward Surge Current - 1/2 60hz	I _{FSM}	50	Amps	
Peak Repetitive Reverse Surge Current (2uS-1Khz)	I _{RRM}	0.5	Amps	
Typical Thermal Resistance	RθJL	20	°C / W	
Maximum Rate of Voltage Change (at Rated VR)	dv/dt	10000	V/uS	
Operating Junction Temperature	TJ	- 65 to +150	°C	
Storage Junction Temperature	T _{STG}	- 65 to +150		

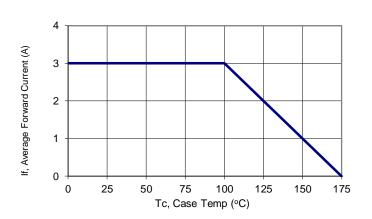
Electrical Characteristics -	(per leg)	($T_A = 25$ °C unless otherwise specified)
-------------------------------------	-----------	---

Parameter	Test Conditions		Symbol	Тур.	Max.	Units
Instantaneous		T _J = 25 ^o C	\/ 厂 *		0.90	Valta
Forward Voltage	IF = 3 A	T _J = 125 °C	VF*	0.71	0.75	Volts
Instantaneous		T _J = 25 ^o C	IR*		100	uA
Reverse Current	At V _{RM}	T _J = 125 °C			20	mA
* Pulse width < 300 uS, Duty cycle < 2%						

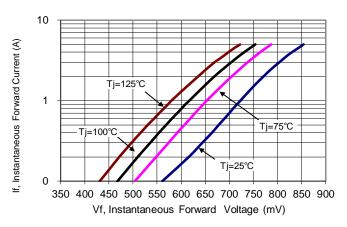


2. Characteristics Curves

Ratings and Characteristics Curves









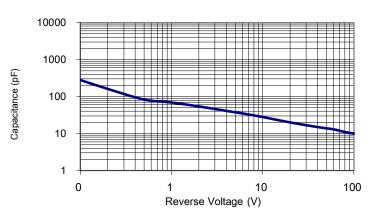


Figure 5: Typical Junction Capacitance



Version 4.2

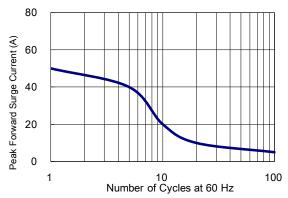


Figure 2: Maximum Repetitive Surge

Current

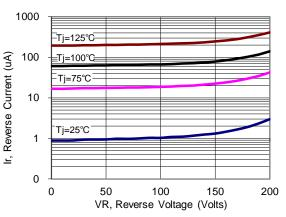


Figure 4: Typical Reverse Current

3. Marking information

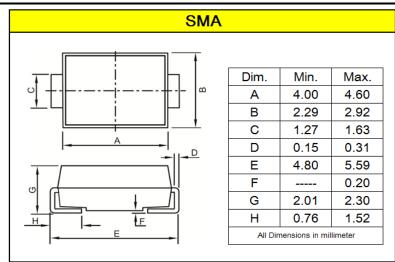
Top Marking Rule



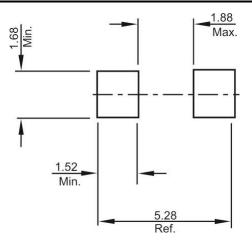
- P3L200A= Product Type Marking Code
- A = Assembly code
- Y = Last one digits of year
- M = Month code
- S = Series Number
- H = Halogen Free (N/A = common molding compound)

4. Package information

Suggested Package Outline Dimensions millimeters



Mounting pad Outline Dimensions millimeters

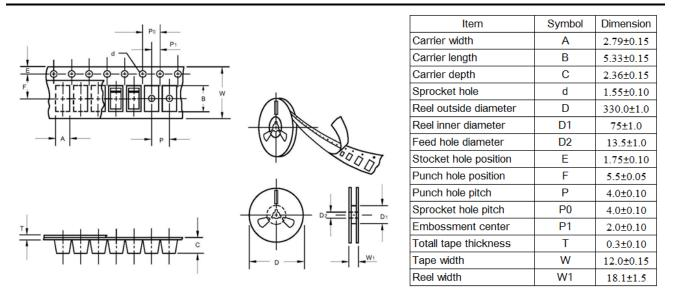




Version 4.2

5. Packing and Ordering information

Packing information millimeters



Ordering information

Part Number	Package	Base Quantity	Delivery mode
P3L200A	DO-214AC (SMA)	5000	13" diameter plastic tape and reel

Note: For Halogen Free molding compound, add "H" suffix to part number above.

Mechanical

- Molder Plastic: UL Flammability Classification Rating 94V-0
- Device Weight : 0.002 ounces (0.064grams) DO-214AC(SMA)

PFC Device Corp reserves the right to make changes without further notice to any products herein. PFC Device Corp makes no warranty, representation or guarantee regarding the suitability of its products for any particular purpose, nor does PFC Device Corp assume any liability arising out of the application or use of any product or circuit, and specifically disclaims any and all liability, including without limitation special, consequential or incidental damages. "Typical" parameters which may be provided in PFC Device Corp data sheets and/or specifications can and do vary in different applications and actual performance may vary over time. All operating parameters, including "Typical" must be validated for each customer application by customer's technical experts. PFC Device Corp does not convey any license under its patent rights nor the rights of others. PFC Device Corp products are not designed, intended, or authorized for use as components in systems intended for surgical implant into the body, or other applications intended to support or sustain life, or for any other application in which the failure of the PFC Device Corp product could create a situation where personal injury or death may occur. Should Buyer purchase or use PFC Device Corp products for any such unintended or unauthorized application, Buyer shall indemnify and hold PFC Device Corp and its officers, employees, subsidiaries, affiliates, and distributors harmless against all claims, costs, damages, and expenses, and reasonable attorney fees arising out of, directly or indirectly, any claim of personal injury or death associated with such unintended or unauthorized use, even if sugh claim alleges that PFC Device Corp was negligent regarding the design or manufacture of the part.





5/5