

PFR30L200PT PFR30L200PT-L

PFC Device Corporation

30A 200V MOS Schottky Rectifier

Major ratings and characteristics


Characteristics	Values	Units	
I _{F(AV)} Rectangular	15 × 2	А	
Waveform	15 × 2		
V _{RRM}	200	V	
V _F @ 15A <i>,</i> Tj=125 [°] C	0.70	V, typ.	
T _J Operating Junction	6F to 117F	°C	
Temperature	-65 to +175		

Features

- Ultra Low Forward Voltage Drop
- Reliable High Temperature Operation
- Softest, fast switching capability
- 175°C Operating Junction Temperature
- Lead Free Finish, RoHS Compliant

Typical Applications

Device optimized for ultra-low forward voltage drop to maximize efficiency in Power Supply applications



1. Characteristics

Parameter	Symbol	Values	Units
DC Blocking Voltage	V _{RM}		
Working Peak Reverse Voltage	V _{RWM}	200	Volts
Peak Repetitive Reverse Voltage	V _{RRM}		
Average Rectified Forward Current			
Per device	Ι _ο	30	Amps
(Rated VR-20Khz Square Wave) - 50% duty cycle			
Peak Forward Surge Current - 1/2 60hz	I _{FSM}	250	Amps
Peak Repetitive Reverse Surge Current (2uS-1Khz)	I _{RRM}	0.5	Amps
Typical Thermal Resistance (per leg)	Rθ _{Jc}	1.5	°C / W
Maximum Rate of Voltage Change (at Rated VR)	dv/dt	10000	V/uS
Operating Junction Temperature	TJ	- 65 to +175 - 65 to +175	
Storage Junction Temperature	T _{STG}		

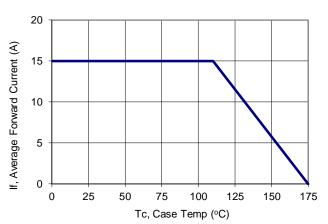
Electrical Characteristics - (per leg) $(T_A = 25 \degree C \text{ unless otherwise specified})$

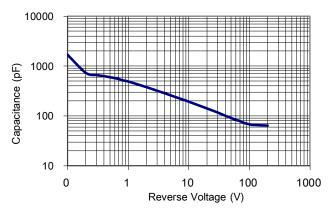
Parameter	Test Conditions		Symbol	Тур.	Max.	Units
Breakdown Voltage	IR = 0.5mA	TJ = 25 °C	V _B *	200 (min.)		V
Instantaneous	antaneous T _J = 25 °C	VF*		0.89	Valta	
Forward Voltage	IF = 15 A	T _J = 125 °C	VF*	0.70	0.78	Volts
Instantaneous	At V _{RM}	T _J = 25 °C	IR*		100	uA
Reverse Current		T _J = 125 °C			30	mA
* Pulse width < 300 uS, Duty cycle < 2%						



2. Characteristics Curves

Ratings and Characteristics Curves





(TA = 25° C unless otherwise specified)



Figure 2: Typical Junction Capacitance

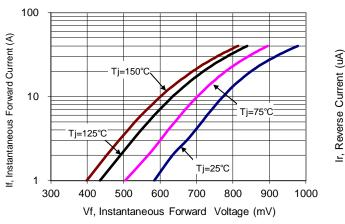
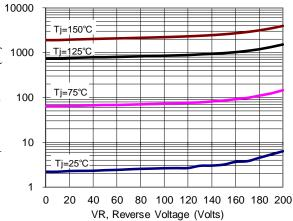


Figure 3: Typical Forward Voltage







3. Marking information

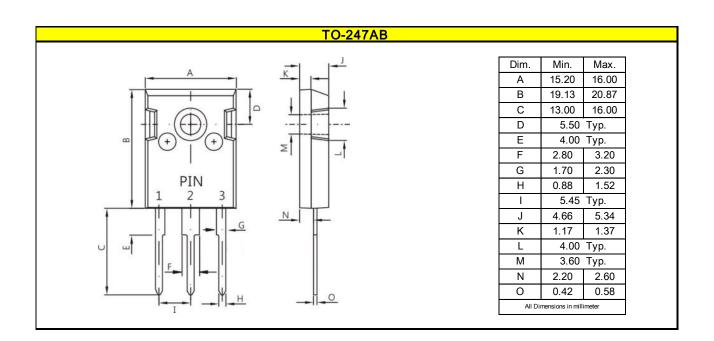
Top Marking Rule



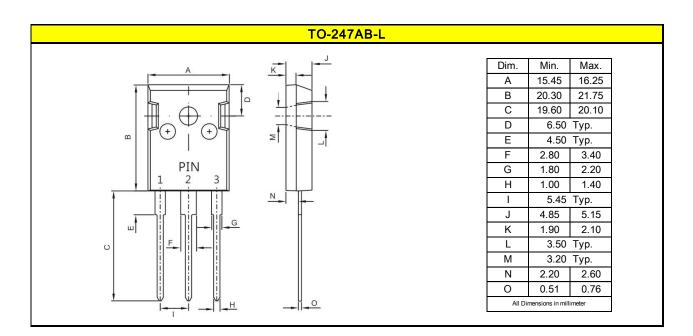
PFR30L200PT = Product Type Marking Code YYWW = Date Code YY = Last two digits of year WW = Week code AB = Assembly code S = Series Number H = Halogen Free (N/A = common molding compound)

4. Package information

Package Outline Dimensions millimeters







5. Ordering information

Part Number	Package	Delivery mode
PFR30L200PT	ТО-247АВ	30 pieces / tube
FR30L200PT-L TO-247AB-L(long lead)		30 pieces / tube

Note: For Halogen Free molding compound, add "H" suffix to part number above.

Mechanical

- Molder Plastic: UL Flammability Classification Rating 94V-0
- Device Weight : 0.16 ounces (4.53grams) TO-247AB
 0.197 Ounces (5.6grams) TO-247AB-L (long lead)
 Mounting Torque : 10 in-lbs maximum.



PFC Device Corp reserves the right to make changes without further notice to any products herein. PFC Device Corp makes no warranty, representation or guarantee regarding the suitability of its products for any particular purpose, nor does PFC Device Corp assume any liability arising out of the application or use of any product or circuit, and specifically disclaims any and all liability, including without limitation special, consequential or incidental damages. "Typical" parameters which may be provided in PFC Device Corp data sheets and/or specifications can and do vary in different applications and actual performance may vary over time. All operating parameters, including "Typical" must be validated for each customer application by customer's technical experts. PFC Device Corp does not convey any license under its patent rights nor the rights of others. PFC Device Corp products are not designed, intended, or authorized for use as components in systems intended for surgical implant into the body, or other applications intended to support or sustain life, or for any other application in which the failure of the PFC Device Corp product could create a situation where personal injury or death may occur. Should Buyer purchase or use PFC Device Corp products for any such unintended or unauthorized application, Buyer shall indemnify and hold PFC Device Corp and its officers, employees, subsidiaries, affiliates, and distributors harmless against all claims, costs, damages, and expenses, and reasonable attorney fees arising out of, directly or indirectly, any claim of personal injury or death associated with such unintended or unauthorized use, even if such claim alleges that PFC Device Corp was negligent regarding the design or manufacture of the part.

