

PFS5L40

PFC Device Corporation


5A 40V MOS Schottky Rectifier

Major ratings and characteristics

Characteristics	Values	Units	
I _{F(AV)} Rectangular	5	А	
Waveform	ס		
V_{RRM}	40	V	
V _F @ 5A , Tj=125 °C	0.37	V, typ.	
T _J Operating Junction	65 to 1150	°C	
Temperature	-65 to +150	'	

Features

- Low Forward Voltage Drop
- Reliable High Temperature Operation
- Softest, fast switching capability
- 150°C Operating Junction Temperature
- Lead Free Finish, RoHS Compliant



Typical Applications

Device optimized for low forward voltage drop to maximize efficiency in Power Supply applications

1. Characteristics

Maximum Ratings Characteristics ($T_A = 25$ °C unless otherwise specified)

Parameter	Symbol	Values	Units
DC Blocking Voltage	V _{RM}		
Working Peak Reverse Voltage	everse Voltage V _{RWM} 40 Vo		Volts
Peak Repetitive Reverse Voltage	V _{RRM}		
Average Rectified Forward Current		5	Amps
(Rated VR-20Khz Square Wave) - 50% duty cycle	l _o		
Peak Forward Surge Current - 1/2 60hz	I _{FSM}	150	Amps
Peak Repetitive Reverse Surge Current (2uS-1Khz)	I _{RRM}	2	Amps
Typical Thermal Resistance	$R\theta_{Jc}$	20	°C / W
Maximum Rate of Voltage Change (at Rated VR)	dv/dt	10000	V/uS
Operating Junction Temperature	T _J	- 65 to +150 - 65 to +150 °C	
Storage Junction Temperature	T _{STG}		

Electrical Characteristics

(T_A = 25 $^{\circ}$ C unless otherwise specified)

Parameter	Test Con	ditions	Symbol	Тур.	Max.	Units
Instantaneous	IE	$T_J = 25$ °C	\/_*		0.47	Volte
Forward Voltage	IF = 5 A	T _J = 125 °C	VF*	0.37	0.40	Volts
Instantaneous	At V _{RM}	$T_J = 25$ °C	IR*		500	uA
Reverse Current		T _J = 125 °C			100	mA
* Pulse width < 300 uS, Duty cycle < 2%						



Version 4.2 2 / 5

2. Characteristics Curves

Ratings and Characteristics Curves

($TA = 25^{\circ}C$ unless otherwise specified)

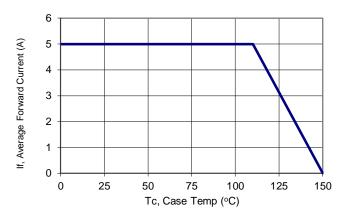
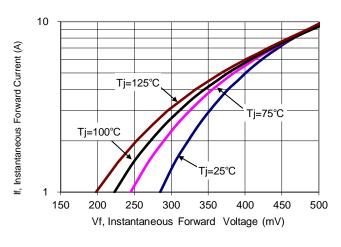


Figure 1: Current Derating, Case

Figure 2: Maximum Repetitive Surge Current



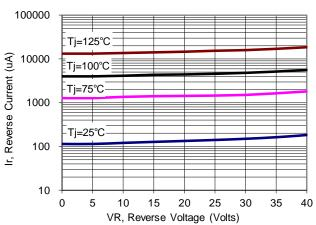


Figure 3: Typical Forward Voltage

Figure 4: Typical Reverse Current

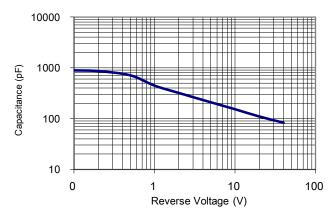


Figure 5: Typical Junction Capacitance



Version 4.2 3 / 5

3. Marking information

Top Marking Rule



PFS5L40 = Product Type Marking Code

YYWW = Date Code

YY = Last two digits of year

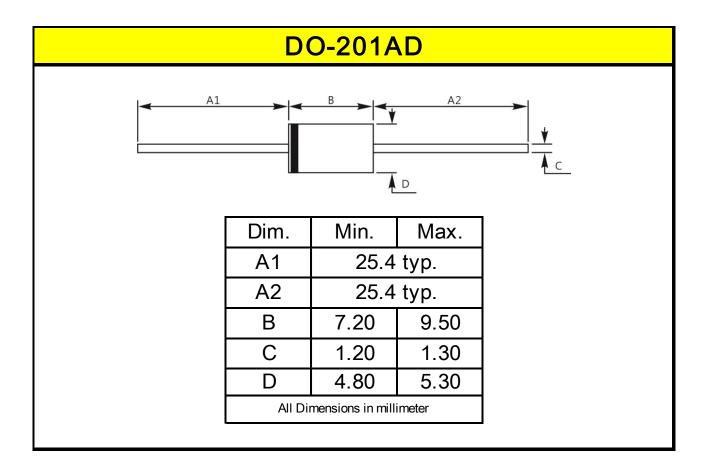
WW = Week code

S = Series number

H = Halogen Free (N/A = common molding compound)

4. Package information

Package Outline Dimensions millimeters





Version 4.2 4 / 5

5. Ordering information

Part Number	Package	Delivery mode
PFS5L40	DO-201AD	800 pieces / ammo-pack

Note: For Halogen Free molding compound, add "H" suffix to part number above.

Mechanical

■ Molder Plastic: UL Flammability Classification Rating 94V-0

Device Weight: 0.04 ounces (1.1 grams) – DO-201AD

PFC Device Corp reserves the right to make changes without further notice to any products herein. PFC Device Corp makes no warranty, representation or guarantee regarding the suitability of its products for any particular purpose, nor does PFC Device Corp assume any liability arising out of the application or use of any product or circuit, and specifically disclaims any and all liability, including without limitation special, consequential or incidental damages. "Typical" parameters which may be provided in PFC Device Corp data sheets and/or specifications can and do vary in different applications and actual performance may vary over time. All operating parameters, including "Typical" must be validated for each customer application by customer's technical experts. PFC Device Corp does not convey any license under its patent rights nor the rights of others. PFC Device Corp products are not designed, intended, or authorized for use as components in systems intended for surgical implant into the body, or other applications intended to support or sustain life, or for any other application in which the failure of the PFC Device Corp product could create a situation where personal injury or death may occur. Should Buyer purchase or use PFC Device Corp products for any such unintended or unauthorized application, Buyer shall indemnify and hold PFC Device Corp and its officers, employees, subsidiaries, affiliates, and distributors harmless against all claims, costs, damages, and expenses, and reasonable attorney fees arising out of, directly or indirectly, any claim of personal injury or death associated with such unintended or unauthorized use, even if such claim alleges that PFC Device Corp was negligent regarding the design or manufacture of the part.



Version 4.2 5 / 5