

PTR20V100CT
PTR20V100CTF
PTR20V100CTI
PTR20V100CT

20A 100V HPTR® Schottky Rectifier

Major ratings and characteristics

Characteristics	Values	Units	
I _{F(AV)} Rectangular	10 × 2	А	
Waveform	10 % 1		
V_{RRM}	100	V	
V _F @ 10A , Tj=125 °C	0.56	V, typ.	
T _J Operating Junction	40 to +150	°C	
Temperature	-40 to +150		

Features

- Super Low Forward Voltage (SLVF®) Drop
- Reliable High Temperature Operation
- Softest, fast switching capability
- 150°C Operating Junction Temperature
- Lead Free Finish, RoHS Compliant

TO-220AB ITO-220AB PTR20V100CTB TO-262 TO-263 PIN2 PIN3 Case PIN1

Typical Applications

Device optimized for ultra-low forward voltage drop to maximize efficiency in Power Supply applications

1. Characteristics

Maximum Ratings Characteristics ($T_A = 25^{\circ}C$ unless otherwise specified)

Parameter	Symbol	Values	Units
DC Blocking Voltage	V _{RM}		
Working Peak Reverse Voltage	V _{RWM}	100	Volts
Peak Repetitive Reverse Voltage	V_{RRM}		
Average Rectified Forward Current			
Per device	Io	20	Amps
(Rated VR-20Khz Square Wave) - 50% duty cycle			
Peak Forward Surge Current - 1/2 60hz	I _{FSM}	150	Amps
Peak Repetitive Reverse Surge Current (2uS-1Khz)	I _{RRM}	1	Amps
Typical Thermal Resistance (per leg)			
Package = TO-220AB		2	
Package =ITO-220AB	$R\theta_{Jc}$	4	°C/W
Package =TO-262		2.5	
Package =TO-263		3	
Isolation voltage (ITO-220 only)	V _{AC}	1500	V
Maximum Rate of Voltage Change (at Rated V_R)	dv/dt	10000	V/uS
Operating Junction Temperature	T _J	- 40 to +150	°C
Storage Junction Temperature	T _{STG}		

Electrical Characteristics - (per leg) ($T_A = 25^{\circ}C$ unless otherwise specified)

Parameter	Test Con	ditions	Symbol	Тур.	Max.	Units
Breakdown Voltage	I _R = 0.5mA	$T_J = 25$ °C	V _B *	100 (min.)		V
Instantaneous Forward Voltage	IF = 5 A	T _J = 25 °C	VF*	0.50		V
	IF = 10 A			0.60	0.67	
	IF = 5 A	T _J = 125 °C		0.45		
	IF = 10 A			0.56	0.60	
Instantaneous Reverse Current	VR = 70V	T _J = 25 °C	T = 25 °C	10		uA
	VR = 100V		IR [*]	14	100	uA
	VR = 70V	T _J = 125 °C				mA
	VR = 100V			10	40	mA
* Pulse width < 300 uS, Duty cycle < 2%						

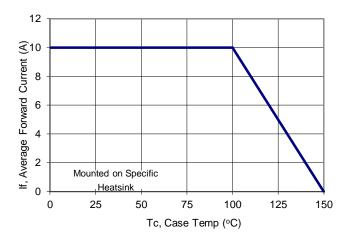


Version 4.5 2 / 7

2. Characteristics Curves

Ratings and Characteristics Curves

(TA = 25° C unless otherwise specified)



10000

(d) 1000

100

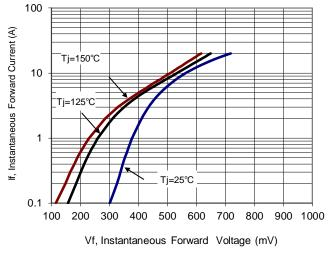
100

100

Reverse Voltage (V)

Figure 1: Current Derating, Case

Figure 2: Typical Junction Capacitance



100000 Tj=150°C 10000 Tj=125°C Reverse Current (uA) 1000 Tj=75°C 100 10 Tj=25°C 0 40 80 60 100 VR, Reverse Voltage (Volts)

Figure 3: Typical Forward Voltage

Figure 4: Typical Reverse Current



Version 4.5 3 / 7

3. Marking information

Top Marking Rule

PFC PTR 20V100CT YYWW ABSH PTR20V100CT = Product Type Marking Code

YYWW = Date Code

YY = Last two digits of year

WW = Week code

AB = Assembly code

S = Series Number

H = Halogen Free (N/A = common molding compound)

PFC PTR 20V100CTF YYWW ABSH PTR20V100CTF = Product Type Marking Code

YYWW = Date Code

YY = Last two digits of year

WW = Week code

AB = Assembly code

S = Series Number

H = Halogen Free (N/A = common molding compound)

PTR20V100CTI = Product Type Marking Code

YYWW = Date Code

YY = Last two digits of year

WW = Week code

AB = Assembly code

S = Series Number

H = Halogen Free (N/A = common molding compound)

PTR20V100CTB = Product Type Marking Code

YYWW = Date Code

YY = Last two digits of year

WW = Week code

AB = Assembly code

S = Series Number

H = Halogen Free (N/A = common molding compound)

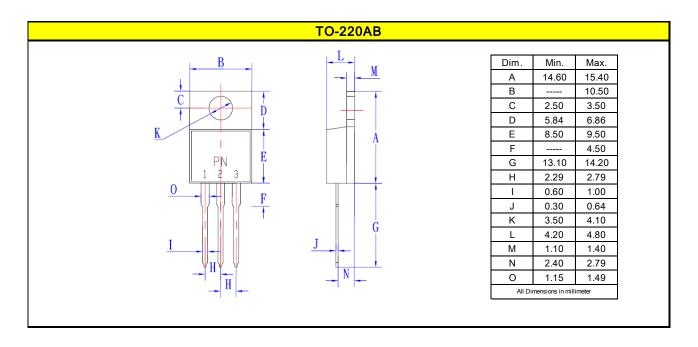
PFC PTR
20V100CTI
YYWW ABSH

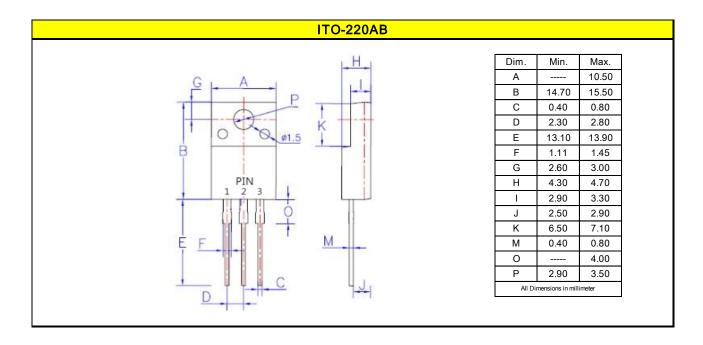
PFC PTR 20V100CTB YYWW ABSH



4. Package information

Package Outline Dimensions millimeters

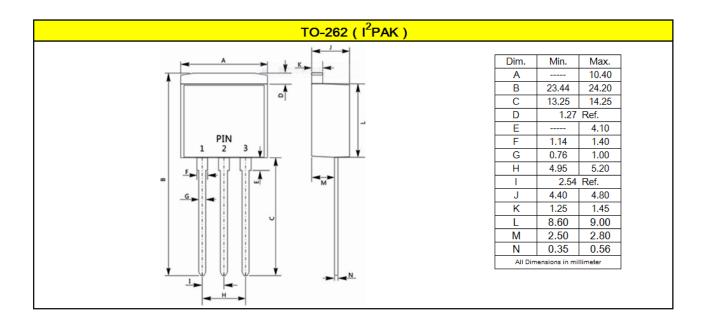


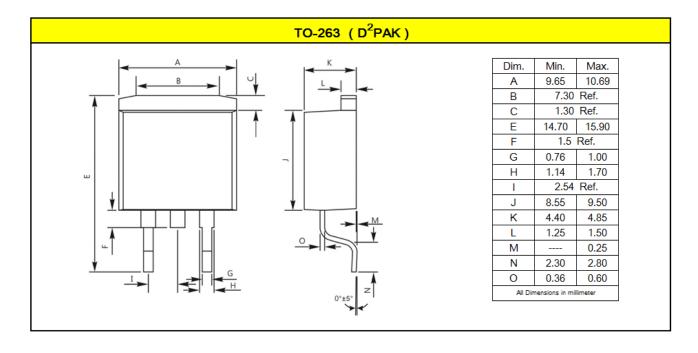




Version 4.5 5 / 7

Package Outline Dimensions millimeters







Version 4.5 6 / 7

5. Ordering information

Part Number	Package	Delivery mode
PTR20V100CT	TO-220AB	50 pieces / tube
PTR20V100CTF	ITO-220AB	50 pieces / tube
PTR20V100CTI	TO-262	50 pieces / tube
PTR20V100CTB	TO-263	800 pieces / 13" diameter reel

Note: For Halogen Free molding compound, add "H" suffix to part number above.

Mechanical

Molder Plastic: UL Flammability Classification Rating 94V-0

Device Weight: 0.07 ounces (1.96grams) - TO-220AB

0.06 ounces (1.74grams) - ITO-220AB0.05 ounces (1.45 grams) - TO-2620.04 ounces (1.16 grams) - TO-263

■ Mounting Torque: Recommended 4~5 kg-cm.

PFC Device Corp reserves the right to make changes without further notice to any products herein. PFC Device Corp makes no warranty, representation or guarantee regarding the suitability of its products for any particular purpose, nor does PFC Device Corp assume any liability arising out of the application or use of any product or circuit, and specifically disclaims any and all liability, including without limitation special, consequential or incidental damages. "Typical" parameters which may be provided in PFC Device Corp data sheets and/or specifications can and do vary in different applications and actual performance may vary over time. All operating parameters, including "Typical" must be validated for each customer application by customer's technical experts. PFC Device Corp does not convey any license under its patent rights nor the rights of others. PFC Device Corp products are not designed, intended, or authorized for use as components in systems intended for surgical implant into the body, or other applications intended to support or sustain life, or for any other application in which the failure of the PFC Device Corp product could create a situation where personal injury or death may occur. Should Buyer purchase or use PFC Device Corp products for any such unintended or unauthorized application, Buyer shall indemnify and hold PFC Device Corp and its officers, employees, subsidiaries, affiliates, and distributors harmless against all claims, costs, damages, and expenses, and reasonable attorney fees arising out of, directly or indirectly, any claim of personal injury or death associated with such unintended or unauthorized use, even if such claim alleges that PFC Device Corp. was negligent regarding the design or manufacture of the part.



Version 4.5 7 / 7