

PFC Device Corporation

5A 100V Schottky Rectifier

SR5100H

Major ratings and characteristics


Characteristics	Values	Units	
I _{F(AV)} Rectangular	5	А	
Waveform	5		
V _{RRM}	100	V	
T _J Operating Junction	-55 to +150	°C	
Temperature	-55 10 +150	C	

Features

- Low Forward Voltage Drop
- Reliable High Temperature Operation
- Softest, fast switching capability
- 150°C Operating Junction Temperature
- Lead Free Finish, RoHS Compliant

Typical Applications

Device optimized for low forward voltage drop to maximize efficiency in Power Supply applications



1. Characteristics

Rating at 25C ambient temperature unless otherwise specified.

Single phase half-wave 60Hz, resistive or inductive load, for capacitive load current derate by 20%.

Parameter	Symbol	SR5100H	Units	
Maximum DC blocking Voltage	V_{DC}			
Maximum Working Peak Reverse Voltage	V _{RWM}	100	Volts	
Maximum Repetitive Peak Reverse Voltage	V _{RRM}		VOILS	
Maximum RMS Voltage	V _{RMS}	70		
Maximum Average Forward Rectified Current 0.375*(9.5mm)lead length (See Figure 1)	Ι _ο	5	Amp	
Peak Forward Surge Current 8.3ms single half sine-wave superimposed on rated load	I _{FSM}	120	Amps	
Maximum instantaneous Forward Voltage at Io	V _F ⁽³	0.85	Volts	
Maximum DC reverse current T _J =25 °C	I _R ⁽³	0.5	mA	
Maximum DC reverse current T _J =100 °C	I _R ⁽³	50	mA	
Typical Junction Capacitance (NOTE 1)	Cj	200	pF	
Typical Thermal Resistance (NOTE 2)	$R_{\theta JA}$	30	°C / W	
Operating Junction Temperature Range	Tj	- 55 to +150	- °c	
Storage Junction Temperature	T _{STG}	- 55 to +150		

NOTE: 1. Measured at $1MH_z$ and applied reverse voltage of 4.0V D.C.

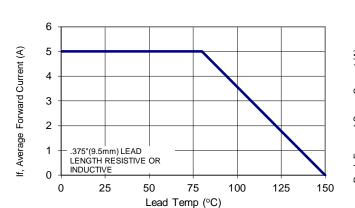
NOTE: 2. Both leads attached to heatsink 20x20x1t (mm) copper plate at lead length 5mm.

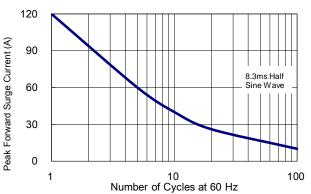
NOTE: 3. Pulse width < 300 uS, Duty cycle < 2%



2. Characteristics Curves

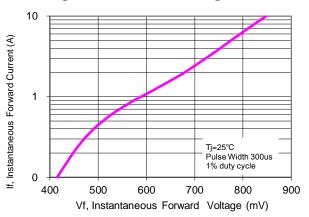
Ratings and Characteristics Curves





(TA = 25° C unless otherwise specified)







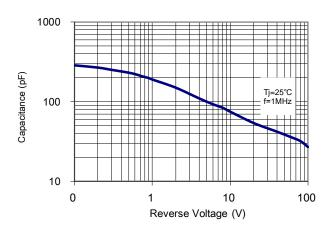


Figure 5: Typical Junction Capacitance



Figure 2: Maximum Repetitive Surge Current

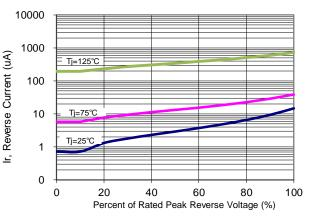


Figure 4: Typical Reverse Current

3/5

3. Marking information

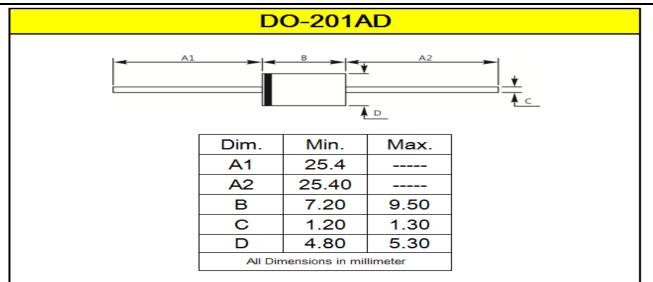
Top Marking Rule



SR5100 = Product Type Marking Code YYWW = Date Code YY = Last two digits of year WW = Week code S = Series Number H = Halogen Free

4. Package information

Package Outline Dimensions millimeters





5. Ordering information

Part Number	Package	Delivery mode
SR5100H	DO-201AD	800 pieces / ammo-pack

Mechanical

- Molder Plastic: UL Flammability Classification Rating 94V-0
- Device Weight : 0.04 ounces (1.1 grams) DO-201AD

PFC Device Corp reserves the right to make changes without further notice to any products herein. PFC Device Corp makes no warranty, representation or guarantee regarding the suitability of its products for any particular purpose, nor does PFC Device Corp assume any liability arising out of the application or use of any product or circuit, and specifically disclaims any and all liability, including without limitation special, consequential or incidental damages. "Typical" parameters which may be provided in PFC Device Corp data sheets and/or specifications can and do vary in different applications and actual performance may vary over time. All operating parameters, including "Typical" must be validated for each customer application by customer's technical experts. PFC Device Corp does not convey any license under its patent rights nor the rights of others. PFC Device Corp products are not designed, intended, or authorized for use as components in systems intended for surgical implant into the body, or other applications intended to support or sustain life, or for any other application in which the failure of the PFC Device Corp product could create a situation where personal injury or death may occur. Should Buyer purchase or use PFC Device Corp products for any such unintended or unauthorized application, Buyer shall indemnify and hold PFC Device Corp and its officers, employees, subsidiaries, affiliates, and distributors harmless against all claims, costs, damages, and expenses, and reasonable attorney fees arising out of, directly or indirectly, any claim of personal injury or death associated with such unintended or unauthorized use, even if such claim alleges that PFC Device Corp was negligent regarding the design or manufacture of the part.

